

CORONARY: The <u>C</u>oronary Artery Bypass Grafting Surgery <u>Off</u> o<u>r</u> <u>On</u> Pump Revascul<u>ar</u>ization Study

Results at 1 Year

André Lamy

Population Health Research Institute Hamilton Health Sciences McMaster University Hamilton, CANADA

on behalf of the CORONARY Investigators

Disclosures: CORONARY was funded by a grant from the Canadian Institutes of Health Research (CIHR).





Background

- Benefits and risks of performing CABG surgery on beating heart (off pump) not clearly established.
- Meta-analyses of 59 trials involving 8961 pts
 No differences in major CV outcomes except strokes
- ROOBY (1 Year)
 - Primary Outcome: Off-pump is worse (p=0.04)
 - CV Deaths: Off-pump is worse (p=0.03)



CORONARY Trial Organization

• 79 centers in 19 countries

DRONARY

- 4,752 patients recruited between (November 2006 October 2011)
- Designed, coordinated, managed and data analysed and reported by the Population Health Research Institute, Hamilton Health Sciences and McMaster University in Hamilton, Canada
- The data was monitored by independent DSMB
- Funded by Canadian Institutes of Health Research





Inclusion/Exclusion Criteria

- Inclusion Criteria
 - Isolated CABG with median sternotomy
 - One of the following:
 - 1. Peripheral vascular disease
 - 2. Cerebrovascular disease
 - 3. Renal Insufficiency
 - 4. Age \geq 70 years
 - 5. Age 60 -69 with at least <u>one risk factor</u> (diabetes, urgent revascularization, smoker, LVEF ≤ 35%)
 - 6. Age 55 -59 with at least <u>two</u> of the above risk factors
- Exclusions
 - Additional cardiac procedure planned
 - Contraindications to off-pump or on-pump CABG
 - Emergency or re-do CABG





Qualifications of Surgeons

• Surgical expertise-based randomization

- -> 2 years of experience as staff cardiac surgeon and
- -> 100 cases of one or both techniques

 Trainees were not allowed to be primary operators





Primary Outcomes

• 1st Co-Primary Outcome

Composite of total mortality, stroke, non fatal myocardial infarction, new renal failure <u>at 30 days</u> post randomization

results presented ACC 2012 results at 1 year

• 2nd Co-Primary Outcome

Composite of above outcomes plus repeat coronary revascularization over <u>5 yrs</u> of follow-up (expected 2016)





Baseline Characteristics

	OFF-PUMP (n = 2375)	ON-PUMP (n = 2377)
Mean Age (years)	67.6	67.5
Males (%)	80.0	81.7
Prior MI	33.8	35.2
Previous Stroke	6.7	7.8
Peripheral Arterial Disease	8.0	8.2
Congestive Heart Failure	5.9	6.6
Urgent Surgery	39.5	38.1
Euroscore 0 – 2 3 – 5 > 5	28.6 51.7 18.1	27.8 54.2 16.8





Baseline Disease – Pre-op Angiogram

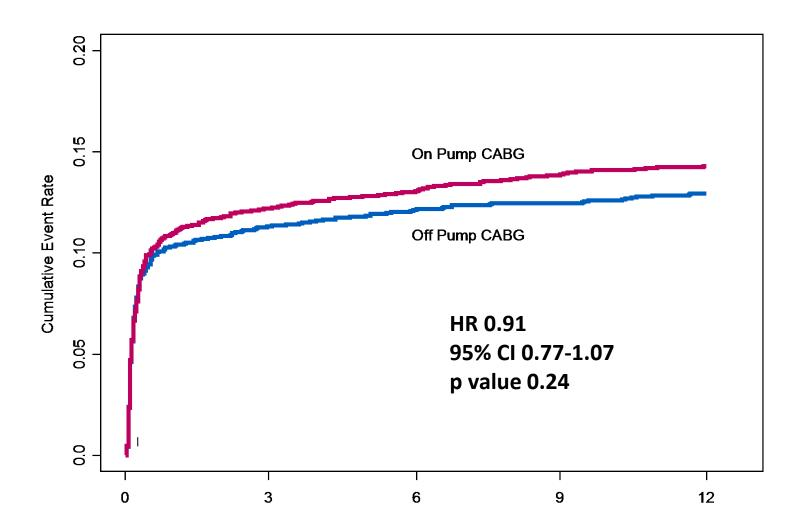
	OFF-PUMP (n = 2375) %	ON-PUMP (n = 2377) %
Left Main	22.1	20.9
Triple Vessel	56.1	60.4
Double Vessel	18.7	16.4
Single Vessel	3.0	2.1



1st Co-Primary Outcome (1 Year)

	Off Pump %	On Pump %	Hazard Ratio	95% CI	p value
Primary Outcome Death, Stroke, MI, Renal Failure	12.1	13.3	0.91	0.77-1.07	0.24
Components					
Death	5.1	5.0	1.03	0.80-1.32	
Stroke	1.5	1.7	0.90	0.57-1.41	
Non Fatal MI	6.8	7.5	0.90	0.73-1.12	
New Renal Failure	1.3	1.3	0.97	0.59-1.60	

CORONARY Death/MI/Stroke/New Renal Failure at 1 Year





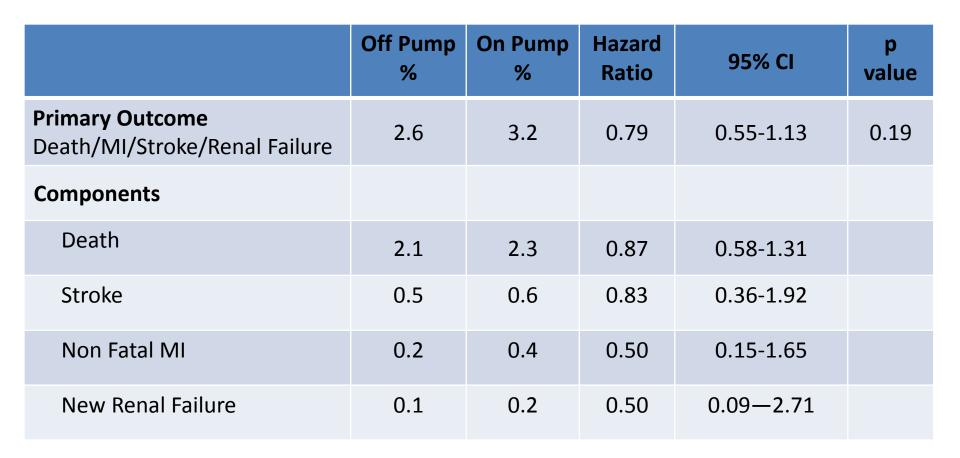




Other Outcomes at 1 year

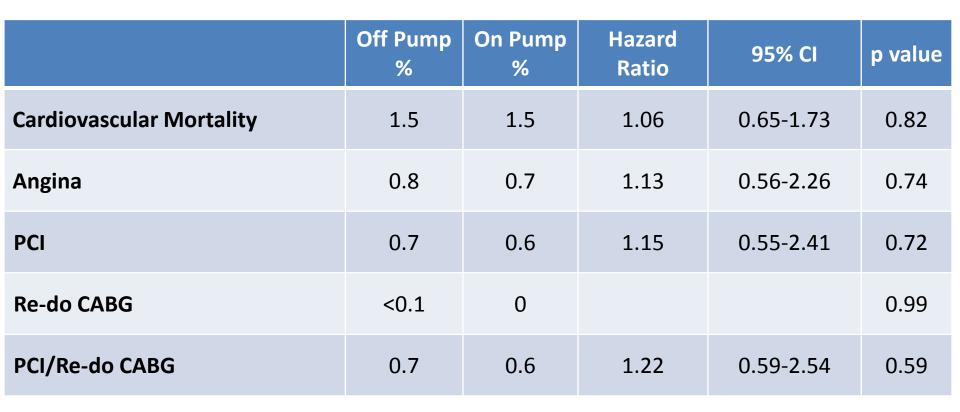
	Off Pump %	On Pump %	Hazard Ratio	95% CI	p value
Cardiovascular Mortality	4.2	4.0	1.03	0.78-1.37	0.83
Angina	1.0	0.9	1.05	0.58-1.88	0.87
PCI	1.1	0.8	1.43	0.79-2.57	0.23
Re-do CABG	0.3	0.04	7.00	0.86-57.0	0.07
PCI/Re-do CABG	1.4	0.8	1.66	0.95-2.89	0.07
Primary Outcome per Protocol	11.5	13.2	0.86	0.73-1.02	0.08

CORONARY Primary Outcome between 31 days and 1 Year





CORONARY Other Outcomes between 31 days and 1 Year









Quality of Life

Measure	Off-Pump CABG		On-Pump CABG		P Value
	no. of patients	score	no. of patients	score	
EQ-5D ⁺					
Baseline	1424	0.77±0.22	1421	0.77±0.22	0.97
Change from baseline					
To discharge	1265	-0.03±0.28	1251	-0.03±0.26	0.75
To 30 days	1154	0.07±0.26	1161	0.08±0.25	0.25
To 1 year	1024	0.13±0.24	1035	0.14±0.24	0.25
EQ-5D visual-analogue scale‡					
Baseline	1423	65.8±17.6	1422	66.6±17.8	0.24
Change from baseline					
To discharge	1264	1.8±18.2	1250	1.0±17.8	0.26
To 30 days	1154	8.5±17.6	1159	8.0±17.6	0.44
To 1 year	1023	11.3±18.1	1035	11.4±17.6	0.88



Neurocognitive Function

Measure	Off-Pun	np CABG	On-Pur	np CABG	P Value
	no. of patients	score	no. of patients	score	
Montreal Cognitive Assessment					
Baseline	1053	23.2±4.4	1028	23.2±4.3	0.90
Change from baseline					
To discharge	896	0.2±2.9	881	0.1±2.9	0.22
To 30 days	797	1.0±3.1	784	0.8±3.1	0.26
To 1 year	645	0.4±4.0	628	0.3±4.0	0.51
Digit Symbol Substitution Test¶					
Baseline	989	33.0±17.8	986	31.9±18.0	0.15
Change from baseline					
To discharge	812	-1.6±11.4	797	-2.7±10.0	0.04
To 30 days	694	1.8±11.4	685	1.3±10.8	0.40
To 1 year	522	1.8±13.2	528	1.3±12.3	0.56
Trail Making Test Part B					
Baseline	721	158.0±88.1	711	163.7±89.5	0.22
Change from baseline					
To discharge	523	5.2±55.4	498	7.0±52.6	0.59
To 30 days	470	-10.9±58.1	487	-4.7±71.2	0.14
To 1 year	353	-6.8±64.0	340	-3.2±70.2	0.49

Subgroups (1)

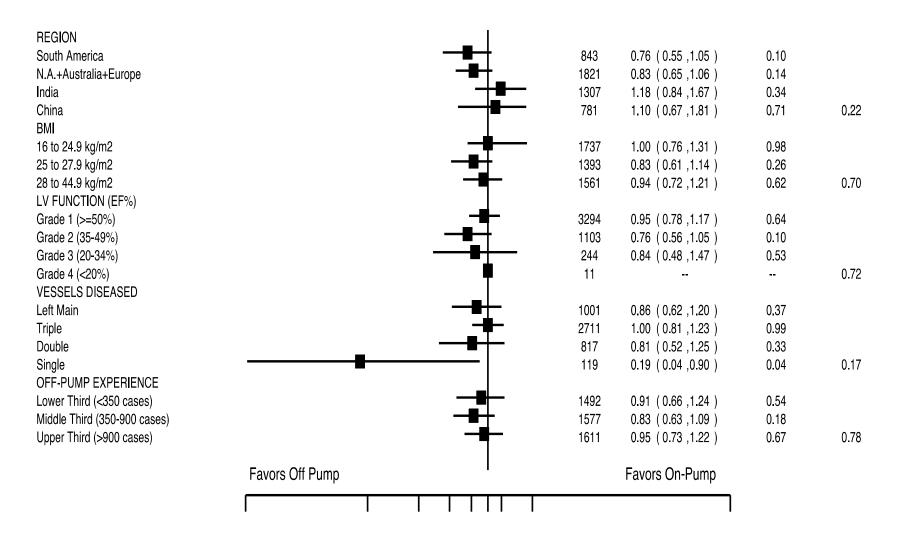


AGE <70 years >=70 years SEX Males Females CEREBROVASCULAR DISEASE Yes No PERIPHERAL ARTERIAL DISEASE Yes No DIABETES Yes No RENAL FAILURE (WITH DIALYSIS) Yes No CONGESTIVE HEART FAILURE Yes No EUROSCORE 0 to 2 3 to 5 >5

Ν	HR (95% CI)	P-value	Interaction
2815	0.97 (0.77,1.22)	0.77	0.46
1935	0.86 (0.69,1.07)	0.17	
3843	0.93 (0.78,1.12)	0.47	0.46
908	0.81 (0.59,1.12)	0.21	
456	1.10 (0.69 ,1.75)	0.69	0.41
4296	0.89 (0.75 ,1.06)	0.18	
385	0.79 (0.48 ,1.28)	0.33	0.54
4366	0.93 (0.78 ,1.10)	0.37	
2228	0.80 (0.63 ,1.01)	0.06	0.13
2523	1.02 (0.82 ,1.28)	0.84	
66	0.63 (0.23 ,1.74)	0.37	0.51
4594	0.90 (0.76 ,1.06)	0.20	
296	0.66 (0.40 ,1.11)	0.12	0.20
4455	0.95 (0.80 ,1.12)	0.52	
1339	1.18 (0.82 ,1.69)	0.37	0.27
2516	0.85 (0.68 ,1.06)	0.16	
828	0.83 (0.60 ,1.15)	0.27	

Subgroups (2)









Conclusions

• At 1 Year there was no difference between Off pump CABG and On pump CABG:

- Primary Outcome
- Individual components of the Primary Outcome
- Revascularization procedures
- Quality of Life
- Neurocognitive functions





Implications

 In experienced hands, both procedures are reasonable options based on mid-term results



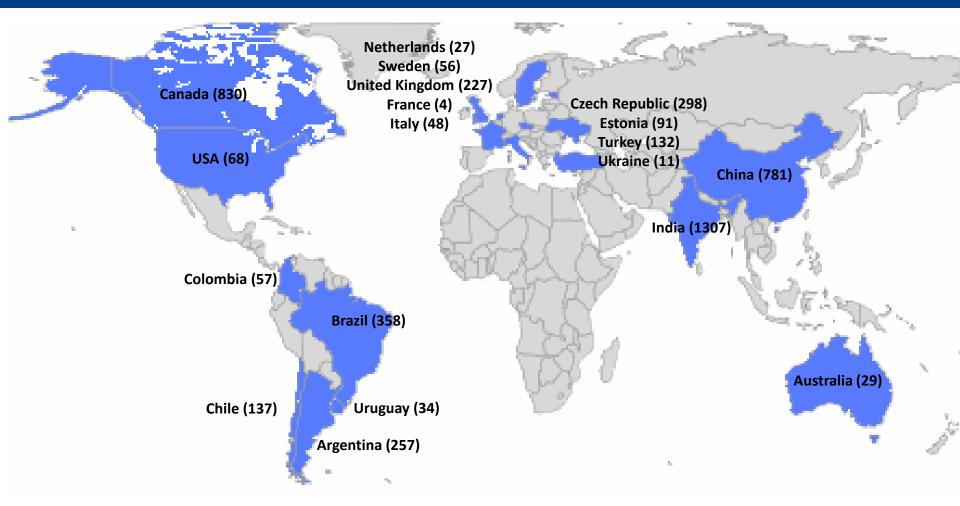


Steering Committees

A. Lamy (Co-PI)	P.J. Devereaux	J. Murkin
D.P. Taggart	D. Prabhakaran	R.J. Novick
A.R. Akar	S.E. Fremes	E. Paolasso
A. Avezum	S. Hu	L. Piegas
R. Cartier	F. Lanas	Z. Straka
S. Chocron	P.J. Lopez	S. Yusuf (co-PI)

CORONARY Final Recruitment by Country 4752 patients from 79 sites in 19 countries





ORIGINAL ARTICLE

Effects of Off-Pump and On-Pump Coronary-Artery Bypass Grafting at 1 Year

André Lamy, M.D., P.J. Devereaux, M.D., Ph.D., Prabhakaran Dorairaj, M.D., David P. Taggart, Ph.D., Shengshou Hu, M.D., Ernesto Paolasso, M.D.,* Zbynek Straka, M.D., Leopoldo S. Piegas, M.D., Ahmet Ruchan Akar, M.D., Anil R. Jain, M.D., Nicolas Noiseux, M.D., Chandrasekar Padmanabhan, M.D., Juan-Carlos Bahamondes, M.D., Richard J. Novick, M.D., Prashant Vaijyanath, M.D., Sukesh Kumar Reddy, M.D., Liang Tao, M.D., Pablo A. Olavegogeascoechea, M.D., Balram Airan, M.D., Toomas-Andres Sulling, M.D., Richard P. Whitlock, M.D., Yongning Ou, M.Sc., Janice Pogue, Ph.D., Susan Chrolavicius, B.A., and Salim Yusuf, D.Phil., for the CORONARY Investigators⁺